



# Community Equity and Inclusion Survey


Survey Results FINAL

10/12/2020

### Please rate Los Alamos County on each of the following:

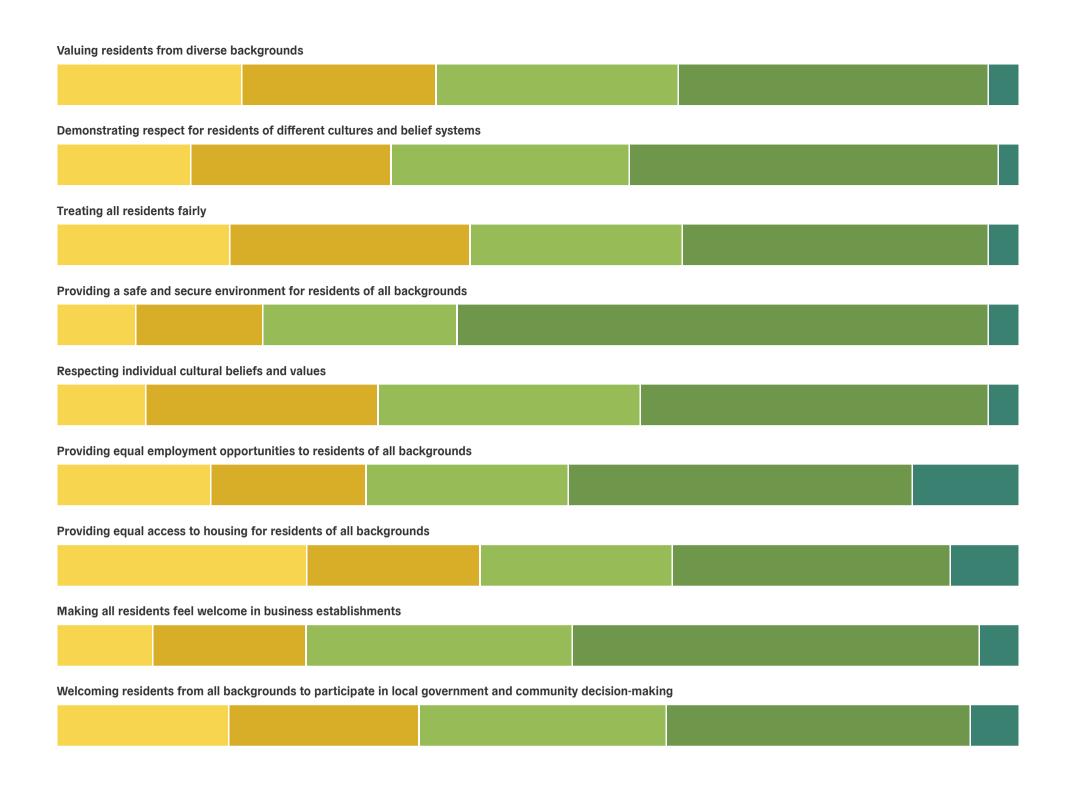
Question	Poor	Fair	Good	Excellent	Don't know
Making all residents feel welcome	12%	22%	32%	31%	3%
Helping new residents feel connected and integrated	12%	30%	28%	22%	8%
Attracting people from diverse backgrounds	19%	20%	22%	34%	5%
Valuing residents from diverse backgrounds	19%	20%	25%	32%	3%
Demonstrating respect for residents of different cultures and belief systems	14%	21%	25%	39%	2%
Treating all residents fairly	18%	25%	22%	32%	3%
Providing a safe and secure environment for residents of all backgrounds	8%	13%	20%	55%	3%
Respecting individual cultural beliefs and values	9%	24%	27%	36%	3%
Providing equal employment opportunities to residents of all backgrounds	16%	16%	21%	36%	11%
Providing equal access to housing for residents of all backgrounds	r 26%	18%	20%	29%	7%
Making all residents feel welcome in business establishments	10%	16%	28%	43%	4%
Welcoming residents from all backgrounds to participate in local government and community decision making	_ 18%	20%	26%	32%	5%

Making all residents feel welcome



Helping new residents feel connected and integrated



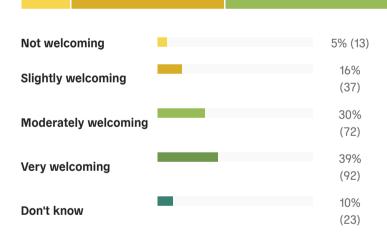


### How welcoming, if at all, do you think Los Alamos County is for:

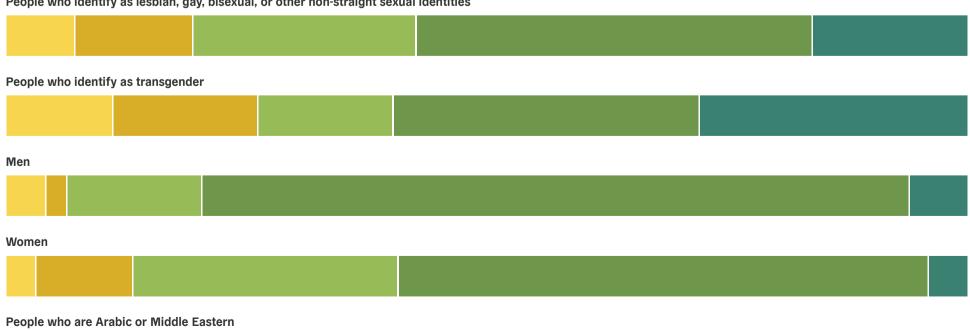
Question	Not welcoming	Slightly welcoming	Moderately welcoming	Very welcoming	Don't know
People with disabilities	5%	16%	30%	39%	10%
People who identify as lesbian, gay, bisexual, or other non-straight sexual identities	7%	12%	23%	41%	16%
People who identify as transgender	11%	15%	14%	32%	28%
Men	4%	2%	14%	74%	6%
Women	3%	10%	28%	56%	4%
People who are Arabic or Middle Eastern	10%	13%	21%	37%	20%
People who are Asian, Asian Indian or Pacific Islander	5%	7%	24%	51%	13%
People who are Black or African American	14%	14%	20%	38%	14%
People who are Hispanic	11%	15%	18%	50%	6%
People who are American Indian or Alaskan Native	11%	13%	22%	42%	14%

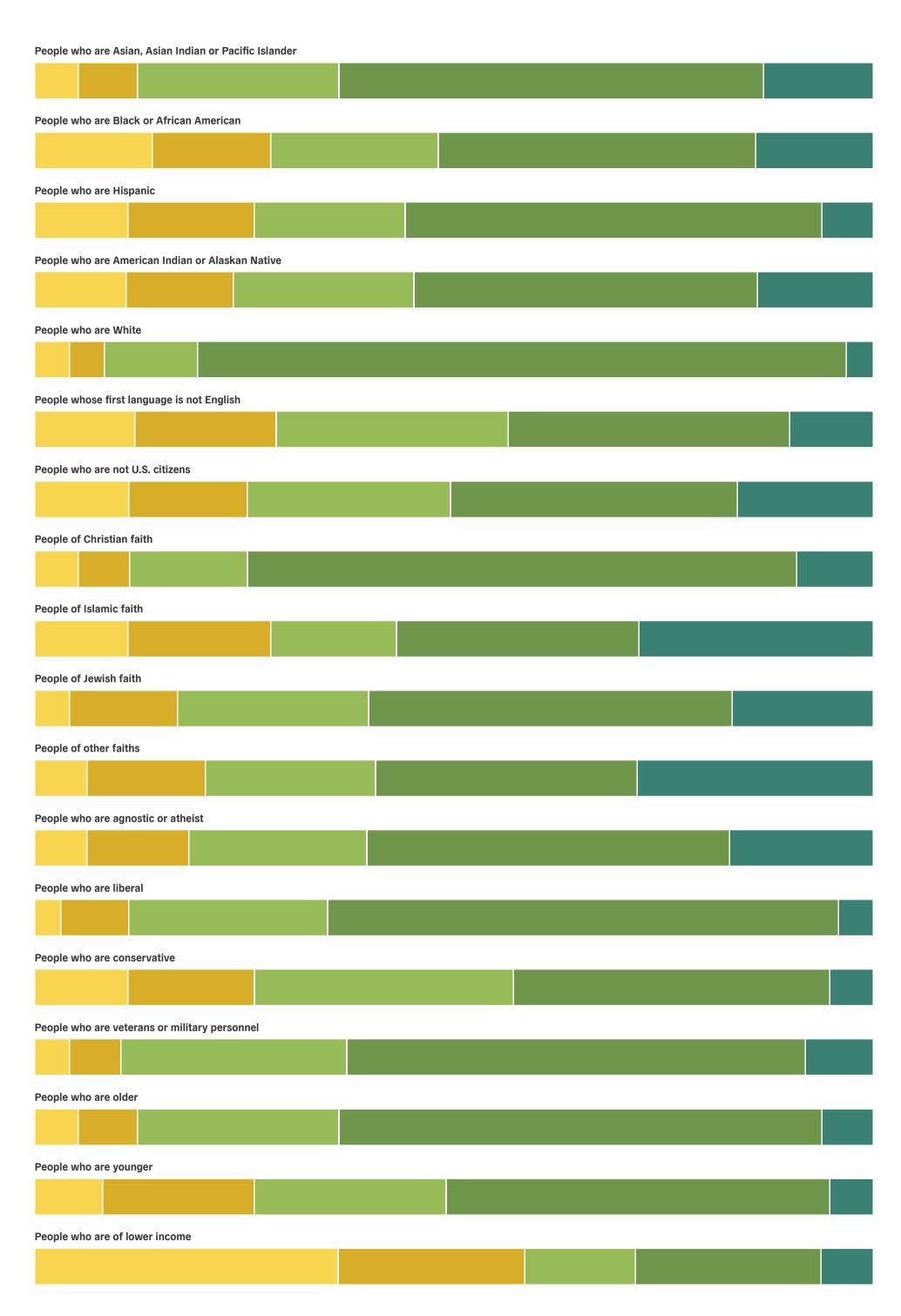
Question	Not welcoming	Slightly welcoming	Moderately welcoming	Very welcoming	Don't know
People who are White	4%	4%	11%	78%	3%
People whose first language is not English	12%	17%	28%	34%	10%
People who are not U.S. citizens	11%	14%	24%	34%	16%
People of Christian faith	5%	6%	14%	66%	9%
People of Islamic faith	11%	17%	15%	29%	28%
People of Jewish faith	4%	13%	23%	44%	17%
People of other faiths	6%	14%	20%	31%	28%
People who are agnostic or atheist	6%	12%	21%	43%	17%
People who are liberal	3%	8%	24%	62%	4%
People who are conservative	11%	15%	31%	38%	5%
People who are veterans or military personnel	4%	6%	27%	55%	8%
People who are older	5%	7%	24%	58%	6%
People who are younger	8%	18%	23%	46%	5%
People who are of lower income	36%	22%	13%	22%	6%
People with disabilities					

People with disabilities



People who identify as lesbian, gay, bisexual, or other non-straight sexual identities

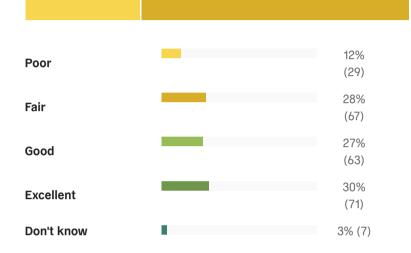




### Please rate Los Alamos County on each of the following:

Question	Poor	Fair	Good	Excellent	Don't know
Creating a community welcoming to residents of all backgrounds	12%	28%	27%	30%	3%
Treating all residents with respect	12%	26%	31%	29%	3%
Treating all residents fairly	17%	29%	27%	25%	2%

Creating a community welcoming to residents of all backgrounds



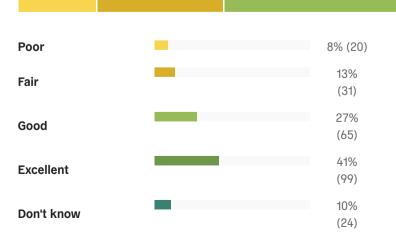
Treating all residents with respect



### Please rate the Los Alamos Police Department on each of the following:

Question	Poor	Fair	Good	Excellent	Don't know
Creating a community welcoming to residents of all backgrounds	8%	13%	27%	41%	10%
Treating all residents with respect	8%	18%	23%	43%	9%
Treating all residents fairly	9%	15%	24%	41%	10%

Creating a community welcoming to residents of all backgrounds





### How much of a priority, if at all, should it be for Los Alamos County to focus on the following?

Question	Not a priority	Low priority	Moderate priority	High priority	Don't know
Creating a diverse, inclusive, and fair community	15%	11%	30%	42%	2%
Addressing social, economic, and racial equity differences in jobs and housing	18%	11%	23%	47%	1%
Addressing social, economic, and racial equity differences in health and education	d 18%	11%	24%	46%	2%
Addressing social, economic, and racial equity differences in the criminal justice system	19%	14%	22%	43%	3%
Hiring more diverse staff	21%	14%	32%	30%	3%
Recruiting diverse people into positions of local government leadership	19%	13%	28%	39%	1%

#### Creating a diverse, inclusive, and fair community



Addressing social, economic, and racial equity differences in jobs and housing

2% (5)



Addressing social, economic, and racial equity differences in health and education



Addressing social, economic, and racial equity differences in the criminal justice system



Hiring more diverse staff

Don't know

### To what extent, if at all, have YOU personally experienced discrimination based on each of the following in Los Alamos County in the past 12 months?

Question	Never	Rarely	Some of the time	Most of the time
Age	54%	24%	17%	4%
Gender	47%	26%	24%	3%
Race(s)	64%	17%	11%	8%
National origin (birth country)	78%	15%	4%	3%
Religion	53%	20%	24%	3%
Political affiliation	39%	25%	24%	13%
Disability	82%	11%	5%	3%
Sexual orientation or gender identity	82%	11%	5%	2%
Age				
Never	54% (128)			
Rarely	24% (56)			
Some of the time	17% (41)			
Most of the time	4% (10)			
Gender				
Page (a)				
Race(s)				
National origin (birth country)				
National Origin (birtin country)				
Religion				
rougion				

Sexual orientation or gender identity

Disability

How likely or unlikely are you to recommend living in Los Alamos County to a friend or family member who asks?

A Very unlikely			13% (30)
B Somewhat unlikely			11% (27)
C Somewhat likely			31% (73)
D Very likely			44% (106)
E Don't know			1% (3)

### In which category is your age?

A 18-24 years	1% (3)
B 25-34 years	10% (23)
C 35-44 years	21% (49)
D 45-54 years	20% (47)
<b>E</b> 55-64 years	25% (60)
<b>F</b> 65-74 years	17% (40)
G 75 years or older	6% (15)

What is your race and/or ethnicity? (Mark one or more races/ethnicities to indicate which you consider yourself to be.)

A Spanish, Hispanic or Latino	17% (39)
B Arabic or Middle Eastern	1% (2)
C American Indian or Alaskan Native	4% (9)
Asian, Asian Indian or Pacific Islander	4% (9)
E Black or African American	3% (6)
F White	74% (175)

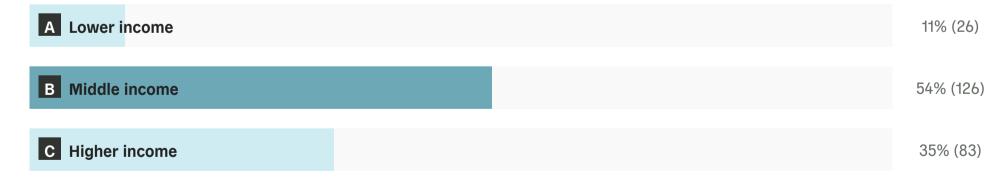
G Other	13% (30)
Is English your first language?	
A Yes	94% (221)
B No	6% (14)
B NO	070 (14)
Which best describes your country of origin, regardless of current nationality?	
A My country of origin is the USA	94% (222)
B I am originally from another country	6% (15)
What is your gender?	
A Female	57% (135)
B Male	41% (96)
C Identify in another way	2% (5)
Which term best describes your sexual orientation?	
A Asexual	3% (6)
B Bisexual	6% (13)
C Gay	1% (2)
D Heterosexual	83% (185)
E Lesbian	3% (6)
F Queer	2% (5)
G Questioning	1% (2)
H I prefer to self identify	8% (19)

### Are/were you a member of the U.S. armed forces?

A I have not been in the military	84% (197)
B Active military	1% (2)
C Reservist	1% (3)
D ROTC	0% (1)
E Veteran	13% (31)
What is your highest completed level of education?	
A Some high school	0% (1)
B Completed high school/GED	3% (6)
C Some college/technical agree/associates degree	16% (37)
D Bachelor's degree	32% (75)
E Master's degree	29% (69)

### How would you describe your household income?

F Doctoral degree/Professional degree



## Do you have a physical, mental, or emotional condition that limits and/or shapes your participation in work and society?



20% (48)

A Far left	5% (12)
B Liberal	25% (58)
C Moderate or middle of the road	40% (94)
D Conservative	23% (54)
E Far Right	1% (2)
F Undecided	3% (6)
G Other	4% (10)

### What is your religious or spiritual identity?

A Agnostic / Atheist	24% (56)
B Buddhist	2% (4)
C Christian	52% (122)
D Hindu	0%
E Jewish	6% (13)
F Muslim	0% (1)
G Sikh	0%
H Spiritual, but no religious affiliation	11% (26)
1 No affiliation	9% (22)
Other	4% (10)

### What is your 5-digit zip code?

87544			
87544			
87547			
87544			
87544			
87547			
87544			

87544			
87544			
87544			
87544			
87544			
87544			
87544			
87544			
87544			
87547			
87544			
87547			
87544			
87544			
87544			
87544			
87544			
87544			
87544			
87544			
87544			
87544			
87544			
87544			
87544			
87544			
87547			
87544			
87544			
87547			
87547			
87544			
87547			
87544			
87544			
87547			
87544			
87547			
87547			
87547			
87547			
87544			
87544			
87544			
87544			

87544	
87544	
87544	
87544	
87547	
87544	
87547	
87544	
87544	
87544	
87544	
875444	
87545	
87544	
87544	
87544	
87544	
87544	
87544	
87547	
87544	
87544	
87544	
87544	
87544	
87544	
87544	
87547	
87544	
87544	
87544	
87544	
87544	
87547	
87544	
87544	
87554	
87544	
87547	
87544	
87544	
87544	
87547	
87547	
87547	

7547
7547
7547
7547
7547
7544
7547
7544
7544
7547
7544
7544
7547
7544
7544
7544
7544
7544
7544
7544
7547
7547
7544
7544
7544
7547
7544
7544
7544
7547
7547
7544
7025
7544
7547
7544
7547
7544
7544
7544
7544
7547
7547
7544
7544

87544	
87544	
87544	
87544	
87544	
87547	
87547	
87547	
87544	
87547	
87544	
87544	
87544	
87544	
87544	
87547	
87544	
87547	
87544	
87544	
87544	
87544	
87547	
87547	
87547	
87510	
87544	
87544	
87544	
87547	
87547	
87547	
87544	
87547	
87544	
87547	
87547	
87544	
87544	
87544	
87544	
87544	
87544	
87544	
87547	

7544
7547
7544
7547
7544
7544
7544
7544
7532
7544
7544
7544
7544
7544
7544
7544
7544
7544
7544
7544
7547
7547
7547
7544
7544
7544
7547
7544
7544
7544
7544
7544
7544
7547
7544
7547
7547
7544
7544
7547
7544
7544
7544
7547
7547

87544			
87547			
87544			
87544			